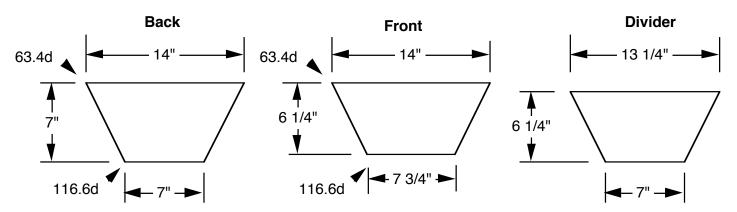
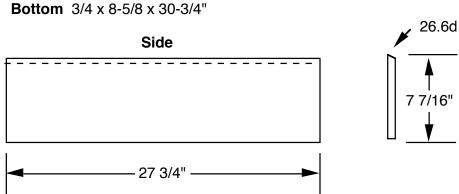
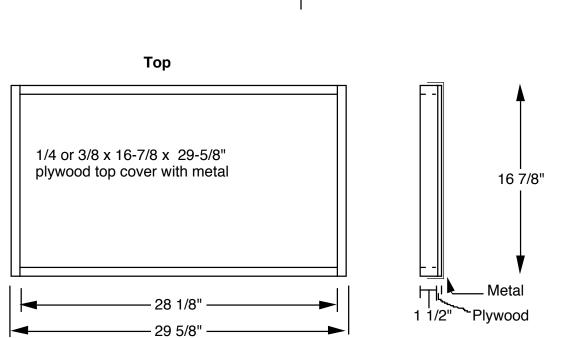
Yemen Top Bar Hive 2 of 2

(Dimensions from Abdullah)



Make 3 backs and cut 3/4" off the bottom of one for front and cut 3/4" off the top of one for divider.

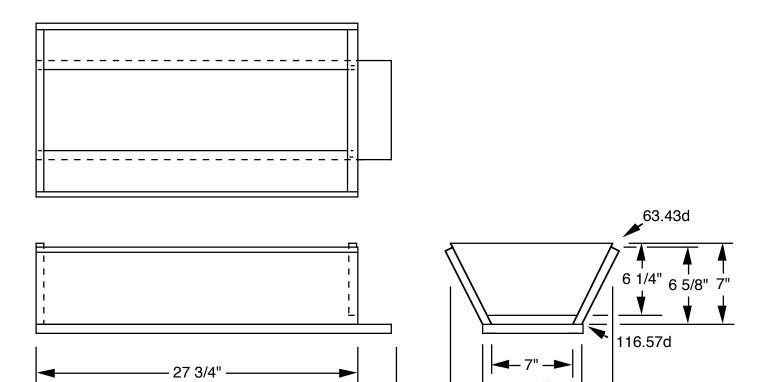




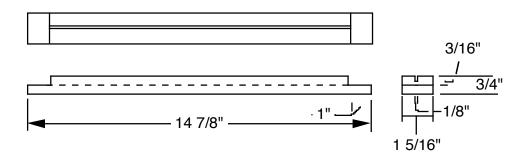
Yemen Top Bar Hive 1 of 2

(Dimensions from Abdullah)

- 14" -



Bars (make 20) Scale 1" = 4"



Material List

- 30 3/4" -

- 3 3/4 x 7 x 14" pine ends & divider
- 1 3/4 x 8-5/8 x 30-3/4" pine bottom
- 2 3/4 x 7-7/16 x 29-3/4" pine sides 20 3/4 x 1-5/16 x 14-7/8" pine bars
- 2 3/4 x 1-1/2 x 16-7/8" pine top sides
- 2 3/4 x 1-1/2 x 28-1/8" pine top sides 1 3/8 x 16-7/8 x 29-5/8" plywood top
- 1 18 x 30-3/4" Flashing